









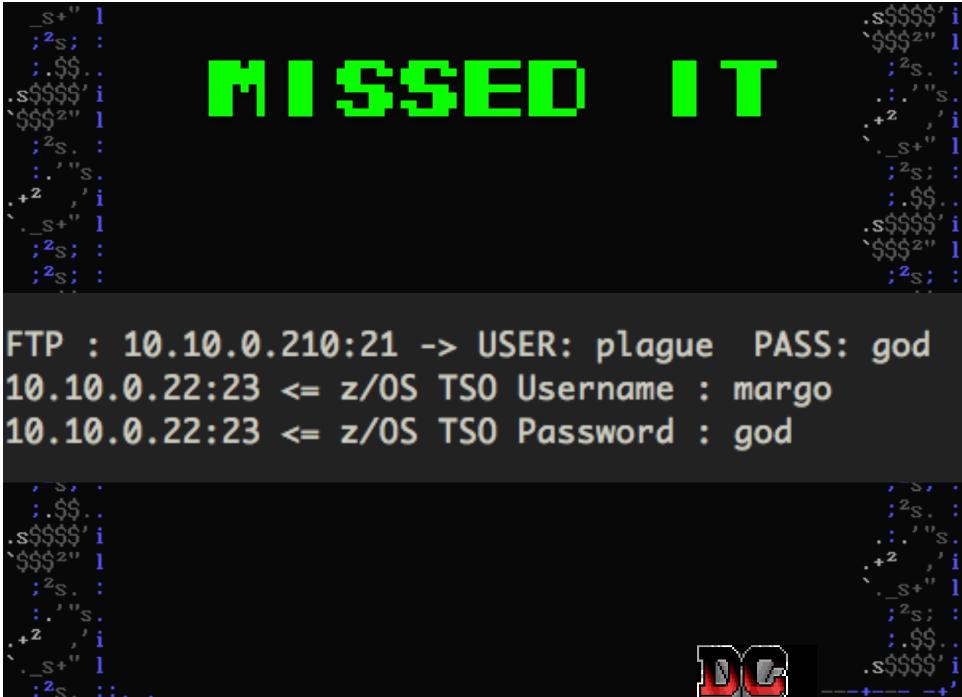
DEFCON Operating System

v10.314 ,\$\$\$\$\$\$\$\$\$\$\$\$""""""\$\$\$\$ defcon \$\$\$\$\$""""""""""\$\$\$,\$\$\$\$\$\$\$\$\$\$\$\$\$ \$\$\$\$\$\$ \$\$\$\$\$\$\$ 22 \$\$.s\$\$\$\$\$\$\$. .s\$\$\$\$\$. \$\$\$\$\$\$ \$\$\$\$ \$\$\$\$ \$\$\$\$ \$\$\$\$ \$\$\$\$ \$\$\$\$ \$\$\$\$,s\$\$\$\$!"`"!\$\$\$\$\$,s\$\$\$\$!"`"!\$\$\$s. s\$\$\$\$` s\$\$\$\$` \$\$\$\$ \$\$\$\$ y\$\$\$\$\$\$ \$\$\$\$\$\$ \$\$\$\$\$ \$\$\$\$\$ s\$\$\$\$ s\$\$\$\$" s\$\$\$\$" \$\$\$\$ \$\$\$\$\$\$ \$\$\$\$\$ \$\$\$\$\$ s\$\$\$\$ s\$\$\$\$ s\$\$\$\$ s\$\$\$ `\$\$ `\$\$\$\$\$\$a.s%\$\$\$\$"" `"\$\$\$\$%y.y%\$\$\$" \$\$\$\$\$\$\$\$\$\$\$\$ \$\$\$\$\$\$\$\$\$\$ \$\$\$\$\$\$\$\$\$

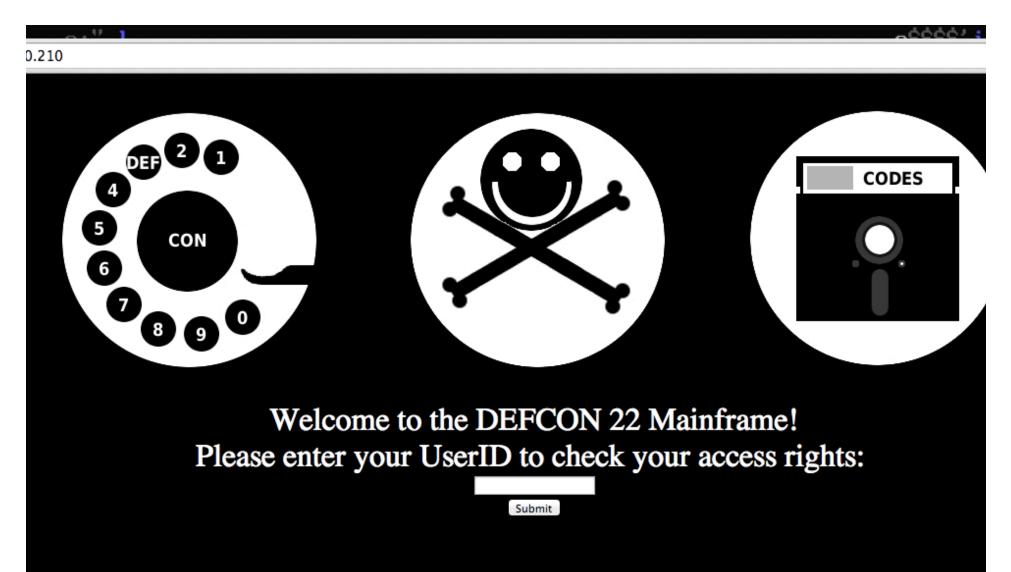












Click here for your group members

Enter your personal folder to view contents

Submit

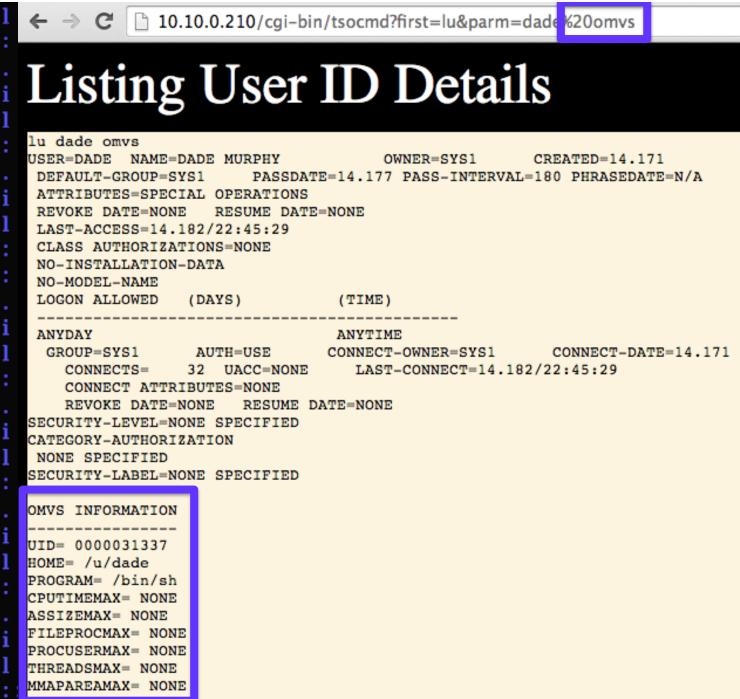


← → C [] 10.10.0.210/cgi-bin tsocmd first= lu& parm= kate

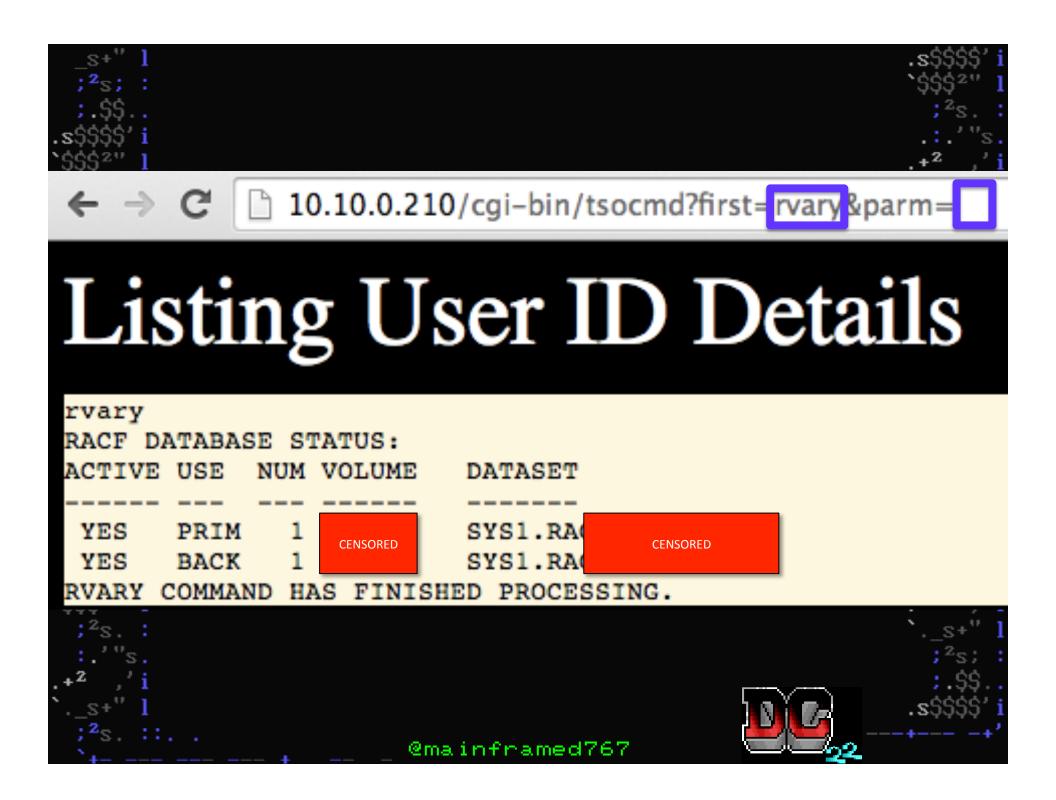
Listing User ID Details

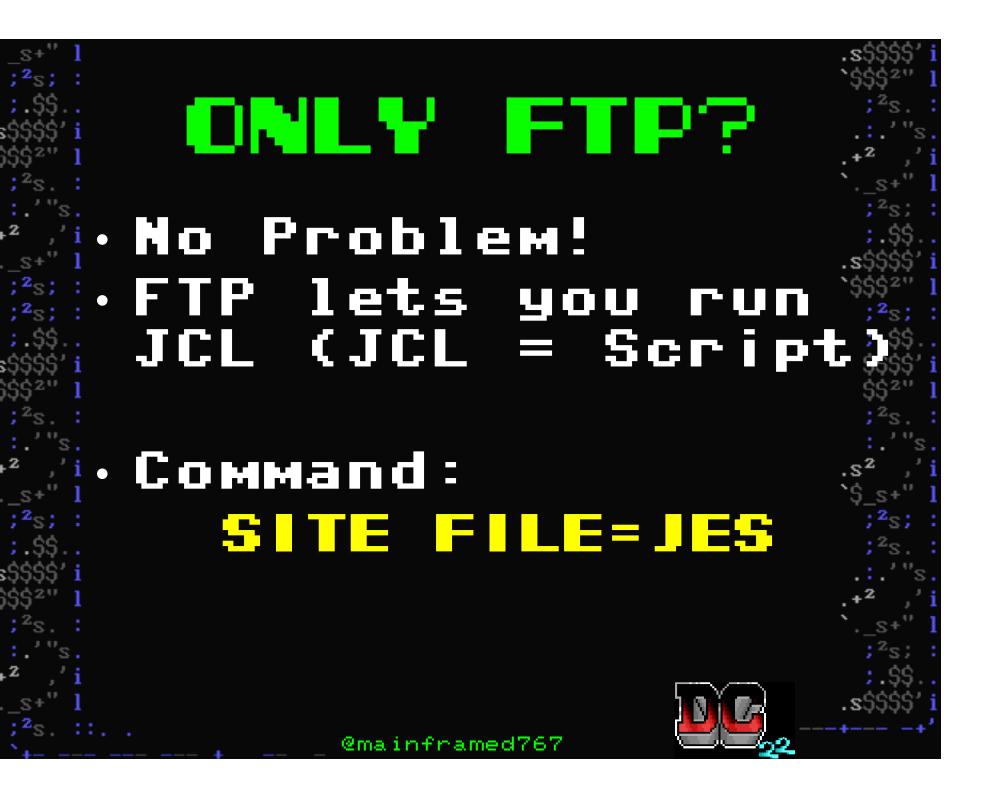
lu kate					
USER=KATE NAME=H	EART BREAK KID	OWNER=MINING	CREATED=14.171		
DEFAULT-GROUP=MI	NING PASSDAT	E=14.172 PASS-INTERVA	L=180 PHRASEDATE=		
ATTRIBUTES=NONE					
REVOKE DATE=NONE RESUME DATE=NONE					
LAST-ACCESS=14.172/04:11:17					
CLASS AUTHORIZATIONS=NONE					
NO-INSTALLATION-DATA					
NO-MODEL-NAME					
LOGON ALLOWED	(DAYS)	(TIME)			
ANYDAY		ANYTIME			
		CONNECT-OWNER=MINING			
CONNECTS=	12 UACC=NONE	LAST-CONNECT=14.1	72/04:11:17		
CONNECT ATTRIBUTES=NONE					
REVOKE DATE=NONE RESUME DATE=NONE					
SECURITY-LEVEL=NONE SPECIFIED					
CATEGORY-AUTHORIZATION					
NONE SPECIFIED					
SECURITY-LABEL=NO	NE SPECIFIED				















ESCALATE! • Let's escalate our privilege

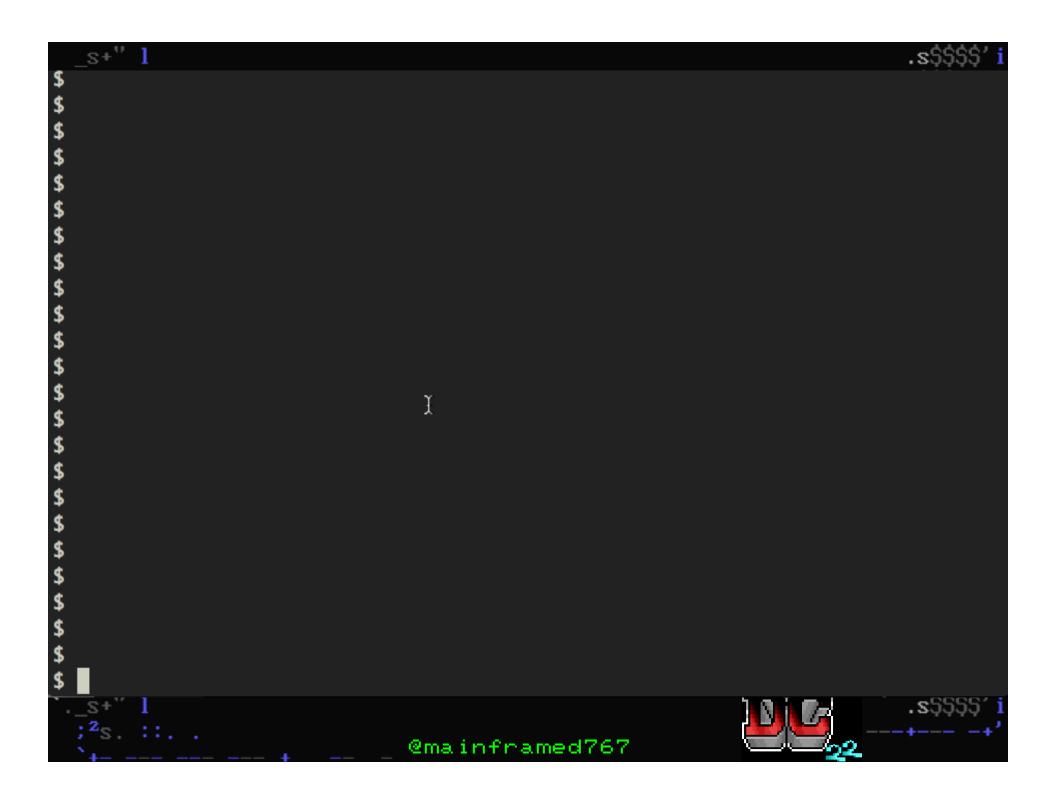
 Connect with telnet/ssh/3270

Use local prive
 escalation

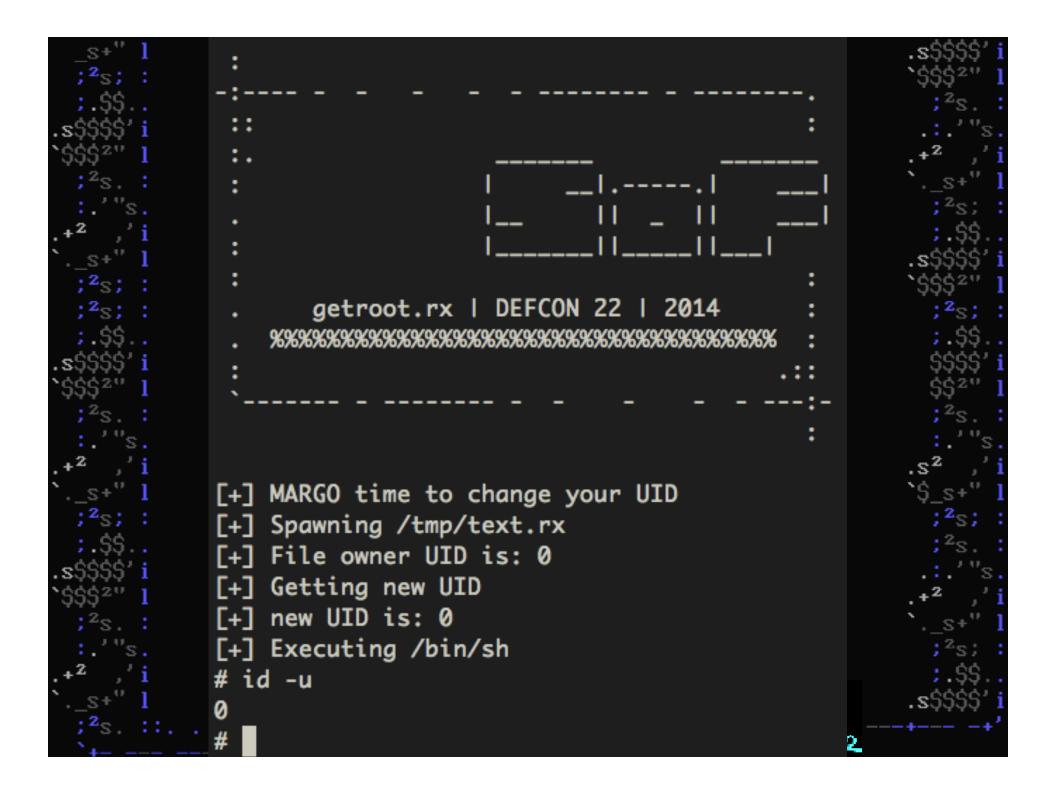
GETROOT.RA • rexx script • Leverages CVE-2012-5951:

Unspecified vulnerability in IBM Tivoli NetView 1.4, 5.1 through 5.4, and 6.1 on z/OS allows local users to gain privileges by leveraging access to the normal Unix System Services (USS) security level.





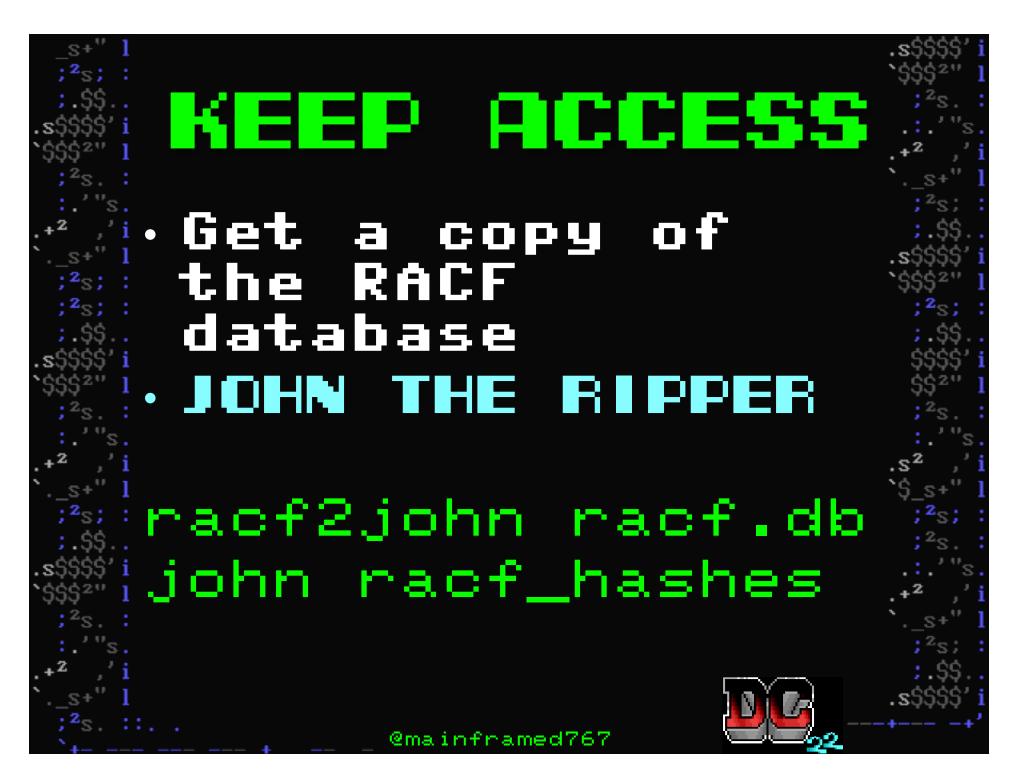




THENKS •Swedish Black Hat community •Oliver Lavery <u>-GDS Security</u>

Logica Breach Investigation Files



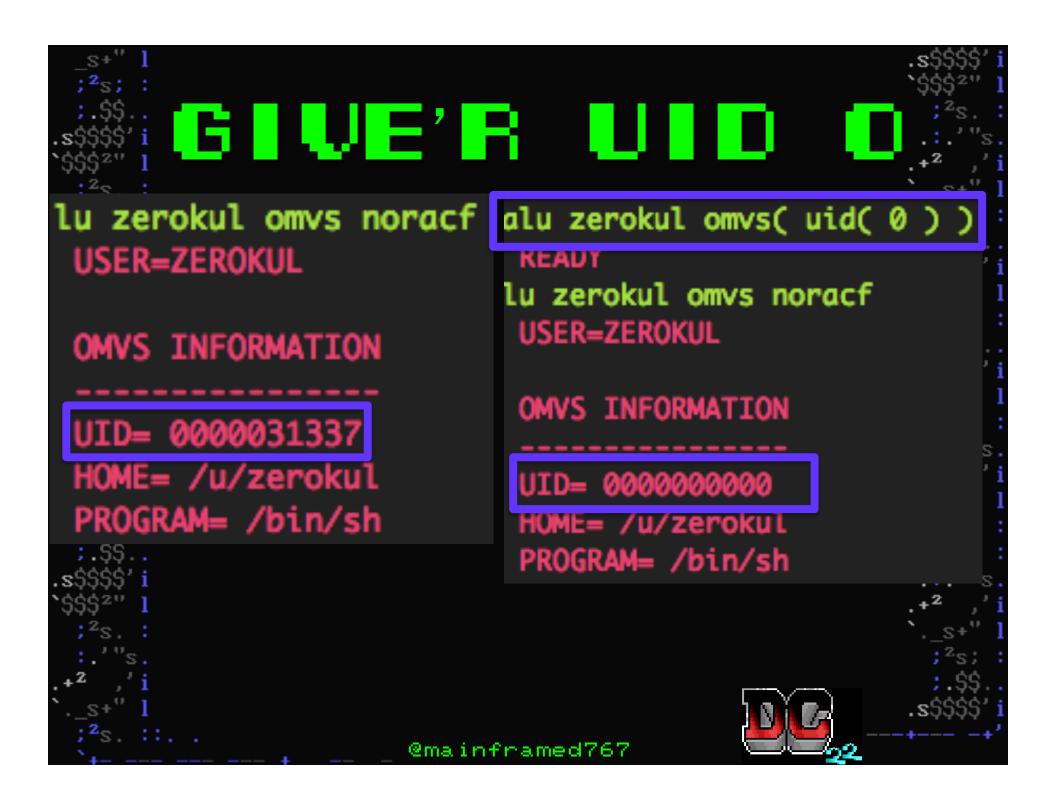




_S+"	1		.s\$\$\$\$`i
;²s;			`\$\$\$ ² " 1
;.\$\$.			, 2 ² 5.
.S\$\$\$\$\$ `¢¢¢2"	1	이 이 이 이 이 이 이 나 나 나	S.
EDIT	DADE.R/	ACFUNLD	Columns 00001 00072
*****	***	**************************************	******
000001	//RACFUNLD	JOB 'RACFUNLD',	
000002	11	NOTIFY=&SYSUID,	
000003	11	CLASS=A,	
000004	11	MSGCLASS=X,	
000005	11	MSGLEVEL=(1,1),	
000006		REGION=6000K,	
000007		COND=(4, 4T)	
		EXEC PGN IRRDBU00 PARM=NOLOCKINPUT	
	//SYSPRINT	DD SYSOUT=A, COPIES=1, DEST=U1018	
000010	//*******	***************************************	***
		SYS1.RACF.BACKUP TO YOUR RACF DB	
000012			5 李 李
	//INDD1	DD DISF=SHR, DSH=STSI.RACI	
	//OUTDD	DD DSN=&SYSUIDRACF.FLATFILE,	
000015		DISP=(NEW,CATLG,DELETE),	
000016 000017		SPACE=(CYL, (70, 10), RLSE),	
******		DCB=(RECFM=FB,LRECL=4096,BLKSIZE=0) ************************************	****
~		Bottom of Data	
;² _S .		@mainframed767	-+'



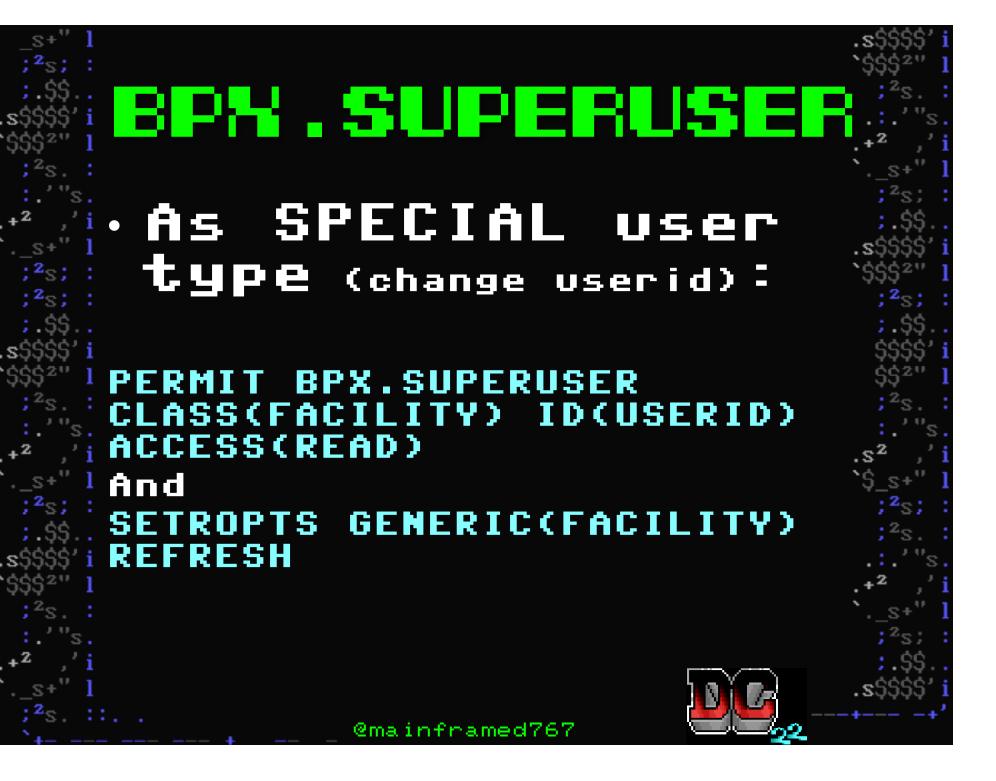
Make others SPECIAL, OPERATIÓNS

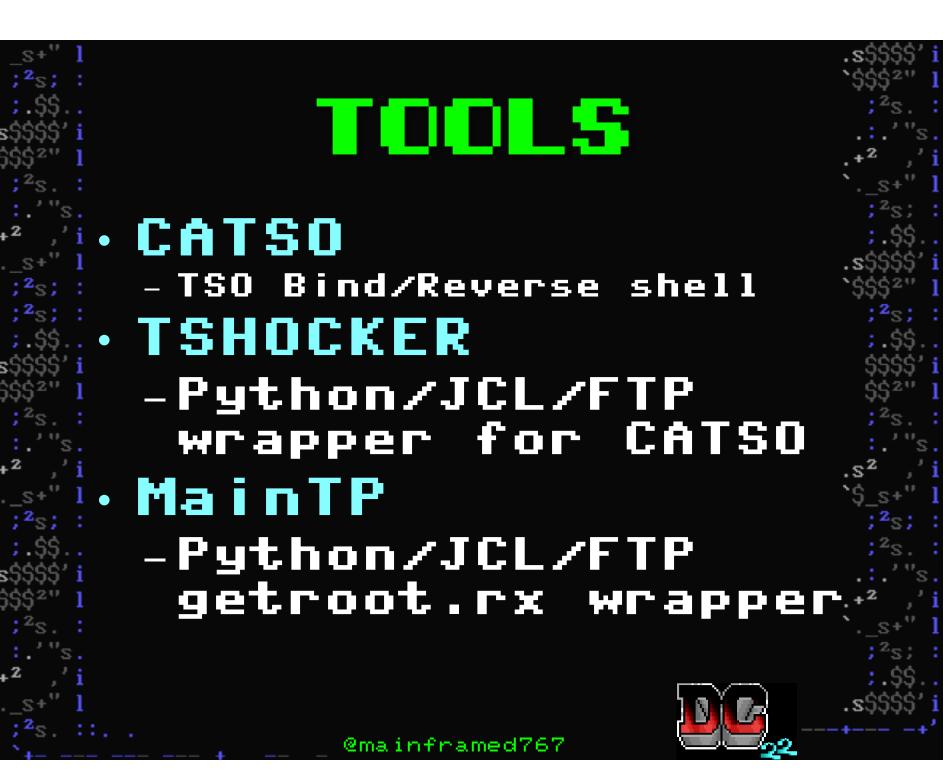




BPN. WHA? BPX.SUPERUSER -Allows people to su to root without password

exit





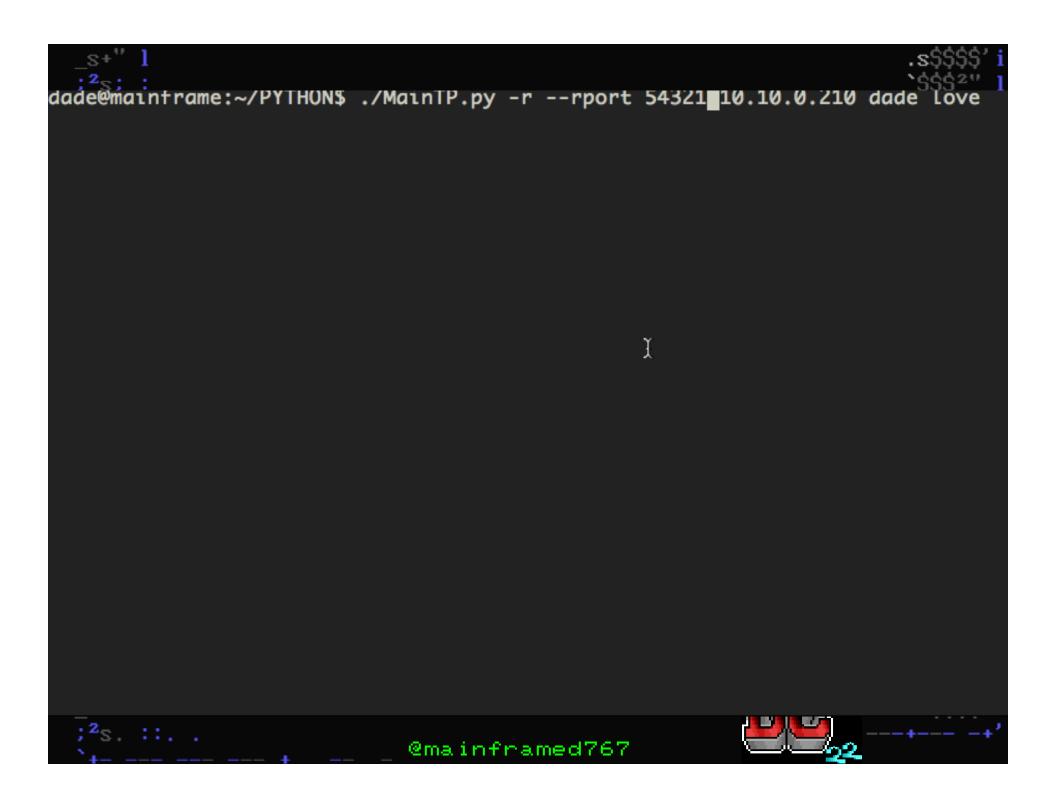


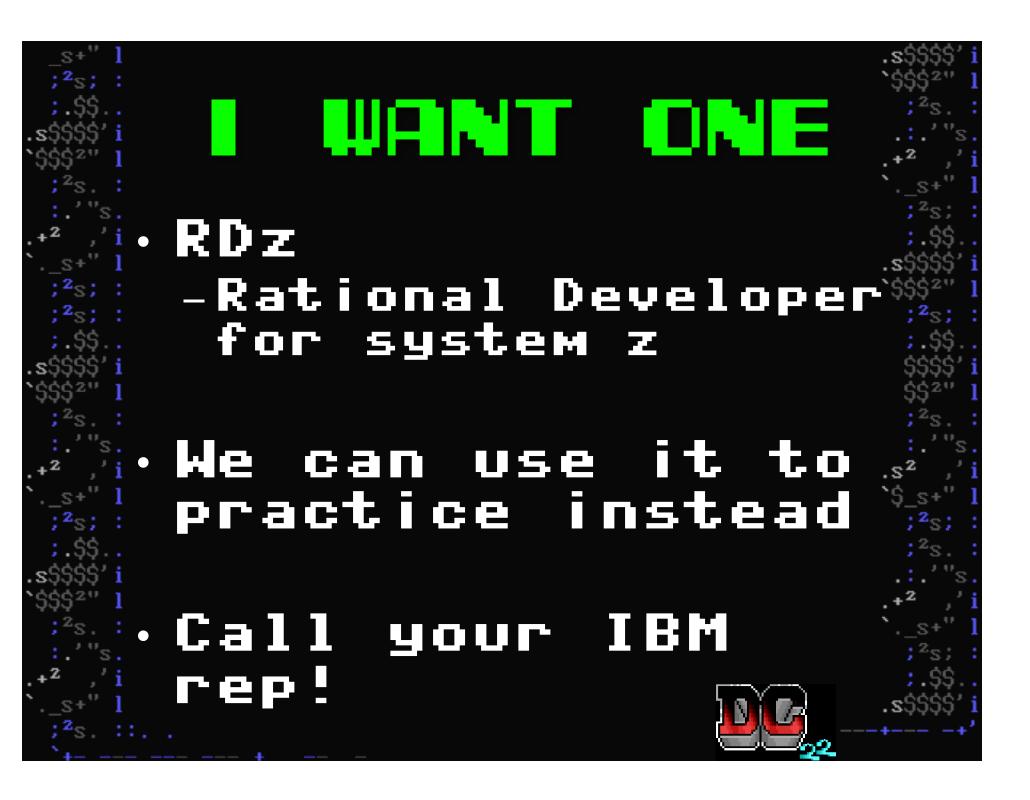


dade@mainframe:~/PYTHON\$./TShOcker.py -r --r
[+] Connecting to: 10.10.0.210 : 21
[+] Switching to JES mode
[+] Inserting JCL with CATSO in to job queue
[+] Done...
To connect use nc 10.10.0.210 31337

;.\$\$. \$\$\$\$\$ \$\$\$\$\$;²s. ;³s. ;³s.

Uses GETROOT.rx + JCL and FTP and NetEBCDICat to get a remote root shell







Cmainframed767 크 집 글) 이 모: маіnframed7670gмаіl.сом 입 여 하는 이 이 하는 ㅎ Mainframed767.tumblr.com Soldieroffortran.org